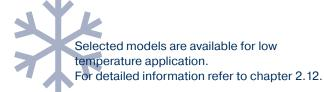
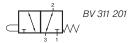


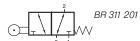
Mechanically Actuated Valves

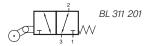
Selected models can be used in explosion hazardous environment. For detailed information refer to chapter 2.15.

EX-OK









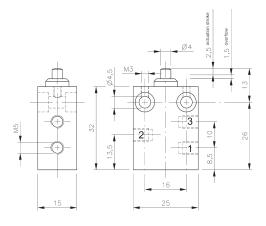


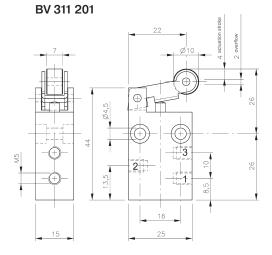
Mechanically actuated 3/2-way spool valve with mechanical spring. All ports are on the side of the valve.

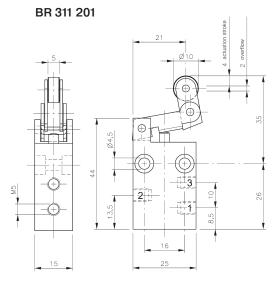
If pressure is applied to port 1 the function is normally closed. If pressure is applied to port 3 the function is normally open.

The use of the ports is interchangeable.

Exhaust can be throttled.

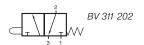


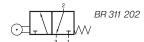


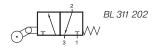


BL 311 201

Туре	Port size	Air flow	Operating press.	Actuating force	Weight
BV 311 201	M5	125 l/min	-0,9 - 10 bar	14 N	0,033 kg
BR 311 201	M5	125 l/min	-0,9 - 10 bar	9 N	0,041 kg
BL 311 201	M5	125 l/min	-0,9 - 10 bar	9 N	0,044 kg







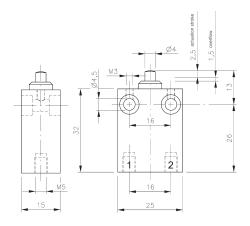


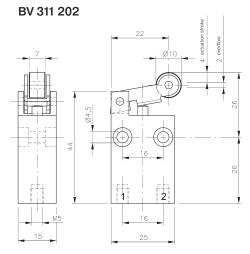
Mechanically actuated 3/2-way spool valve with mechanical spring.

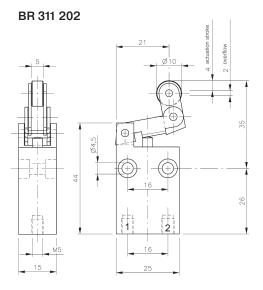
All ports are at the bottom of the valve.

Exhaust through stem.

Normally open versions can be delivered on request.

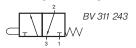


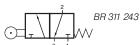


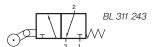


BL 311 202

Туре	Port size	Air flow	Operating press.	Actuating force	Weight
BV 311 202	M5	115 l/min	-0,9 - 10 bar	14 N	0,033 kg
BR 311 202	M5	115 l/min	-0,9 - 10 bar	9 N	0,041 kg
BL 311 202	M5	115 l/min	-0,9 - 10 bar	9 N	0,044 kg





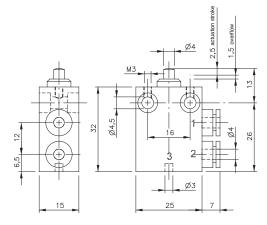




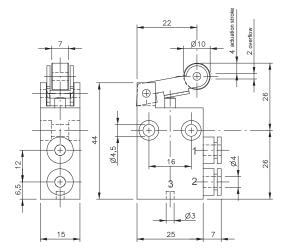
Mechanically actuated 3/2-way spool valve with mechanical spring. Ports 1 and 2 are on one side of the valve, equipped with 4 mm push-in fittings.

Exhaust through endcap.

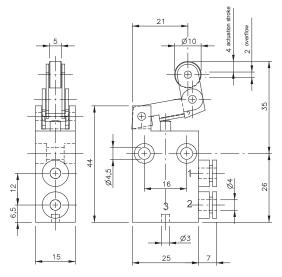
Normally open versions can be delivered on request.



BV 311 243



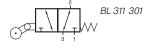
BR 311 243



BL 311 243

Туре	Port size	Air flow	Operating press.	Actuating force	Weight
BV 311 243	pif 4 mm	115 l/min	-0,9 - 10 bar	14 N	0,033 kg
BR 311 243	pif 4 mm	115 l/min	-0,9 - 10 bar	9 N	0,041 kg
BL 311 243	pif 4 mm	115 l/min	-0,9 - 10 bar	9 N	0,044 kg





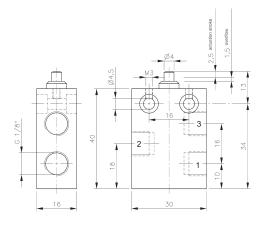


Mechanically actuated 3/2-way spool valve with mechanical spring. All ports are on the side of the valve.

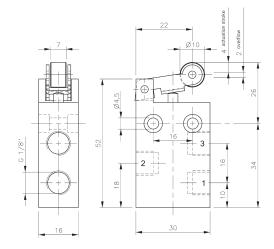
If pressure is applied to port 1 the function is normally closed. If pressure is applied to port 3 the function is normally open.

The use of the ports is interchangeable.

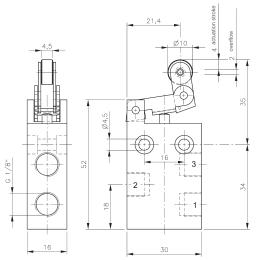
Exhaust can be throttled.



BV 311 301



BR 311 301



BL 311 301

Туре	Port size	Air flow	Operating press.	Actuating force	Weight
BV 311 301	G 1/8"	280 I/min	-0,9 - 10 bar	14 N	0,047 kg 🛆
BR 311 301	G 1/8"	280 I/min	-0,9 - 10 bar	10 N	0,059 kg 🛆
BL 311 301	G 1/8"	280 I/min	-0,9 - 10 bar	10 N	0,061 kg

BG 311 401/BG 311 701





BG 311 401 stem actuated 3/2-way spool valve with mechanical spring, G 1/8".

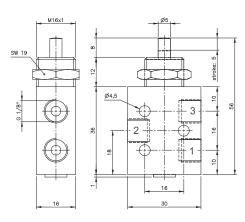
 $BG\ 311\ 701$ heavy duty stem actuated 3/2-way spool valve with mechanical spring, G 1/4".

If pressure is applied to port 1 the function is normally closed. If pressure is applied to port 3 the function is normally open.

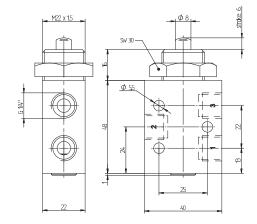
Suitable for wall or panel mounting. Nut for panel mounting M16 x 1 for G 1/8"-valves or M22 x 1,5 for G 1/4"-valves are included.

The use of the ports is interchangeable.

Exhaust can be throttled.



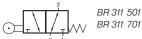
BG 311 401



BG 311 701

Туре	Actuation	Port size	Air flow	Operating press.	Actuating force	Weight
BG 311 401	push	G 1/8"	450 I/min	2 - 10 bar	11 N	0,56 kg
BG 311 701	push	G 1/4"	1250 I/min	1 - 10 bar	17 N	0,13 kg

BR 311 501/BR 311 701





Heavy-duty 3/2-way roller-lever spool valve with mechanical spring, offering high air flow.

Lever-construction has proven capabilities in rough environmental applications for decades. Lever is made from zinc plated steel.

If pressure is applied to port 1 the function is normally closed. If pressure is applied to port 3 the function is normally open.

The use of the ports is interchangeable.

Exhaust can be throttled.

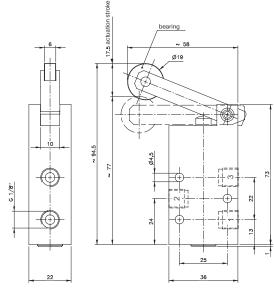
On request:

Roller-lever valves with idle return.

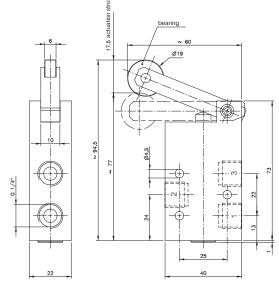
Low temperature version:

In this case the ports are not interchangeable, standard: Pressure at port 1 = normally closed, normally open version to be ordered separately.

Valves can be used for technical vacuum too.

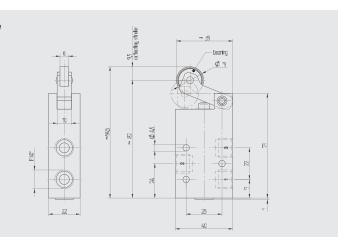


BR 311 501



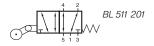
BR 311 701

Also available with a short stainless steel lever. Actuating force is around 9 N.



Type	Port size	Air flow	Operating press.	Actuating force	Weight	
BR 311 501	G 1/8"	650 I/min	1 - 10 bar	3,5 N	0,19 kg	$\triangle \stackrel{*}{*}$
BR 311 701	G 1/4"	1250 I/min	1 - 10 bar	3,5 N	0,20 kg	**



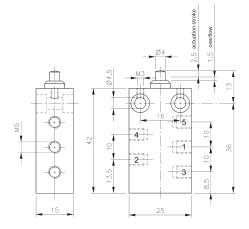




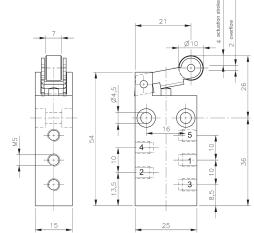
Mechanically actuated 5/2-way spool valve with mechanical spring.

Normally open from 1 to 2 and from 4 to 5. Operated open from 1 to 4 and 2 to 3.

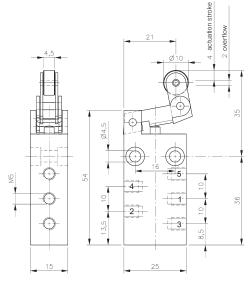
Exhaust can be throttled.







BR 511 201



BL 511 201

Туре	Port size	Air flow	Operating press.	Actuating force	Weight
BV 511 201	M5	125 I/min	-0,9 - 10 bar	14 N	0,043 kg
BR 511 201	M5	125 I/min	-0,9 - 10 bar	9 N	0,051 kg
BL 511 201	M5	125 I/min	-0,9 - 10 bar	9 N	0,054 kg



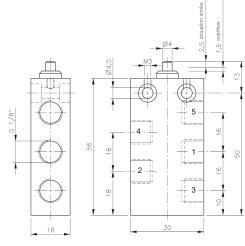




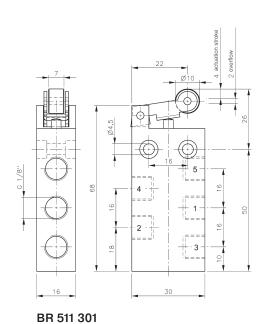
Mechanically actuated 5/2-way spool valve with mechanical spring.

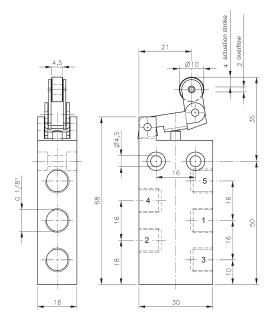
Normally open from 1 to 2 and from 4 to 5. Operated open from 1 to 4 and 2 to 3.

Exhaust can be throttled.



BV 511 301

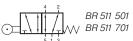




BL 511 301

Туре	Port size	Air flow	Operating press.	Actuating force	Weight
BV 511 301	G 1/8"	280 I/min	-0,9 - 10 bar	14 N	0,065 kg 🔏
BR 511 301	G 1/8"	280 I/min	-0,9 - 10 bar	10 N	0,077 kg
BL 511 301	G 1/8"	280 I/min	-0,9 - 10 bar	10 N	0,079 kg

BR 511 501/BR 511 701





Heavy-duty 5/2-way roller-lever spool valve with mechanical spring. High flow especially for the trucking and railway industry. Lever-construction has proven capabilities in railway applications for decades.

Normally open from 1 to 2 and 4 to 5. Operated open from 1 to 4 and 2 to 3 .

Exhaust can be throttled.

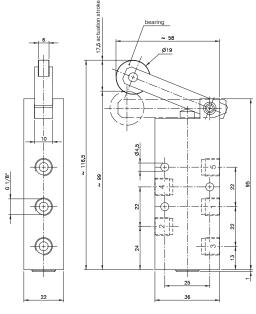
On request:

Roller-lever valves with idle return.

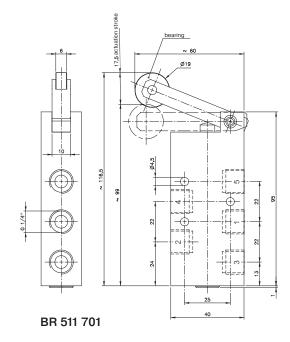
Low temperature version:

In this case the ports are not interchangeable, standard: Pressure at port 1 = normally closed, normally open version to be ordered separately.

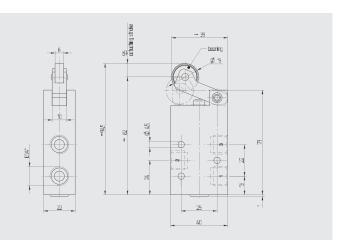
Valves can be used for technical vacuum too.



BR 511 501



Also available with a short stainless steel lever. Actuating force is around 9 N.



Type	Port size	Air flow	Operating press.	Actuating force	Weight	
BR 511 501	G 1/8"	650 I/min	1 - 10 bar	3,5 N	0,23 kg	*
BR 511 701	G 1/4"	1250 I/min	1 - 10 bar	3,5 N	0,25 kg	*